

GUIDE TO FOREIGN EXCHANGE (FX) CONVERSIONS

Why use FX conversions on FSMOne.com?

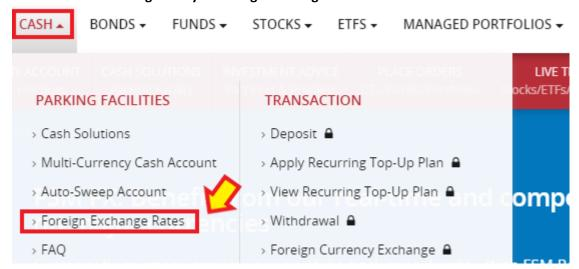
- Leverage on competitive real-time FX rates to earn potential yield
- Convert your current currency (e.g. SGD) to a specified currency of your choice to trade in that product's currency (E.g. Converting your SGD monies to USD to trade on US exchanges)

Available FX currencies on FSMOne.com:

- SGD
- HKD
- USD
- EUR
- AUD
- CHF
- CNH
- GBP
- NZD

Find Out More:

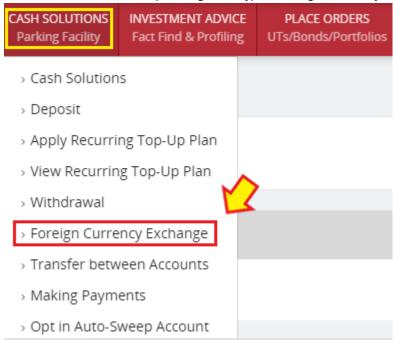
- Direct Link: https://secure.fundsupermart.com/fsm/cash/foreign-exchange-rates
- Go to: CASH >> Parking Facility >> Foreign Exchange Rates



Making an FX Conversion

After logging in to your FSMOne account:

1. Go to: CASH SOLUTIONS (Parking Facility) >> Foreign Currency Exchange



2. You will then be able to select which currency in your available balance you would like to convert

Please select the cash account type you wish to exchange from: Available Balance:

Cash Account - SGD 0.00

You can also make an FX conversion at your Cash Solutions holdings page:

1. Go to: CASH Solutions (Parking Facility) >> Cash Solutions

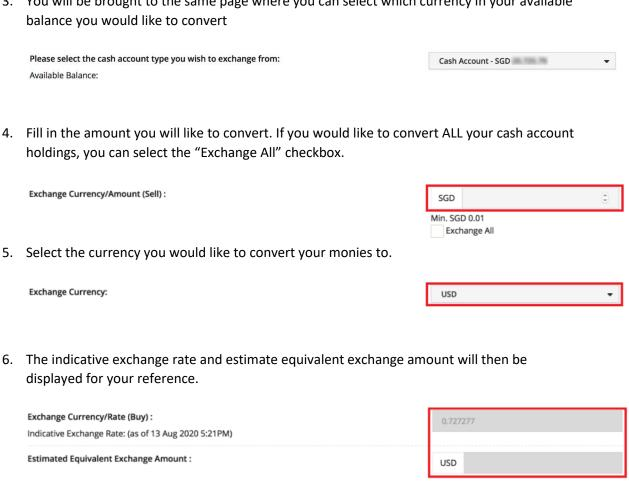


2. Click: FX Conversion under the Cash Account row

Interest/Yield (% p.a.)	Interest Earned 🔁	Currency	Types	Available Balance	Earmark/ Processing Withdrawai(s)	Processing Deposit(s) ①	Auto-Sweep Enrolment	Action
1.02	Park & Earn	SGD	Auto Sweep	0.00	-	-	✔ 🖋	Deposit Withdrawal Transfer
0.4	0.00	SGD	Cash Account	0.00	-	-		Withdrawal Transfer FX Conversion



3. You will be brought to the same page where you can select which currency in your available



7. Check your details again and once confirmed, key in your password for verification and click "Exchange"

